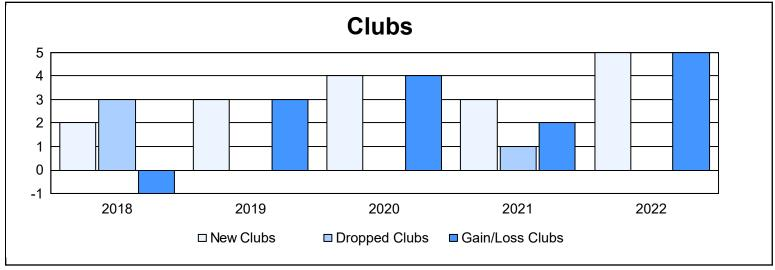
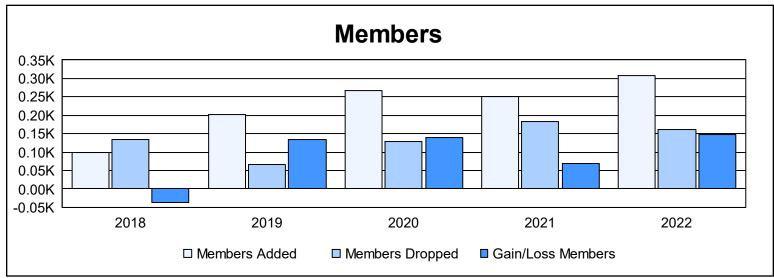
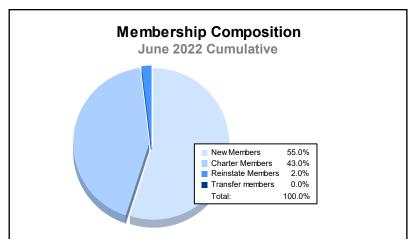
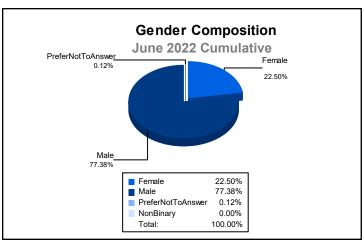
District 403 A3 As of June 2022 Cumulative

Year	New Clubs	Dropped Clubs	Gain/ Loss Clubs	New Members	Charter Members	Reinstate Members	Transfer Members	Total Member Added	Total Members Dropped	Gain/ Loss Members
2017-2018	2	3	-1	48	46	4	0	98	134	-36
2018-2019	3	0	3	79	100	19	3	201	66	135
2019-2020	4	0	4	113	119	29	7	268	129	139
2020-2021	3	1	2	166	82	3	0	251	183	68
2021-2022	5	0	5	169	132	6	0	307	160	147
Average	3	1	3	115	96	12	2	225	134	91









MBR0065 Page 2 of 2 8/10/2022 3:05:57PM